


Research on Engineering Structures & Materials







Evaluation of strength of self-compacting concrete having dolomite powder as partial replacement for cement

R. Vaishnava Kumar, A. Prabaghar

Online Publication Date: 30 October 2023 URL: <u>http://www.jresm.org/archive/resm2023.48ma0725rs.html</u> DOI: <u>http://dx.doi.org/10.17515/resm2023.48ma0725rs</u>

Journal Abbreviation: Res. Eng. Struct. Mater.

To cite this article

Vaishnava Kumar R, Prabaghar A. Evaluation of strength of self-compacting concrete having dolomite powder as partial replacement for cement. *Res. Eng. Struct. Mater.*, 2024; 10(2): 445-459.

Disclaimer

All the opinions and statements expressed in the papers are on the responsibility of author(s) and are not to be regarded as those of the journal of Research on Engineering Structures and Materials (RESM) organization or related parties. The publishers make no warranty, explicit or implied, or make any representation with respect to the contents of any article will be complete or accurate or up to date. The accuracy of any instructions, equations, or other information should be independently verified. The publisher and related parties shall not be liable for any loss, actions, claims, proceedings, demand or costs or damages whatsoever or howsoever caused arising directly or indirectly in connection with use of the information given in the journal or related means.



Published articles are freely available to users under the terms of Creative Commons Attribution - NonCommercial 4.0 International Public License, as currently displayed at <u>here (the "CC BY - NC")</u>.



Research Article

Evaluation of strength of self-compacting concrete having dolomite powder as partial replacement for cement

R. Vaishnava Kumar^{*, a}, A. Prabaghar^b

Civil and Structural Engineering, Annamalai University, Chidambaram, Tamil Nadu, India

Article Info	Abstract
Article history:	Now a day, the utilization of self-compacting concrete (SCC) has become popular in creating RC structures. Apart from self-compaction, SCC has got many
Received 25 July 2023 Accepted 30 Oct 2023	advantages such as excellent flow ability, filling ability, smooth finish of surface, ease of work etc. The use of waste material in concrete is the area of having scope for researchers for many years. Use of waste material reduces the consumption
Keywords:	of cement by construction sector. In this present experimental work, dolomite powder is used as fractional replacement material for cement. The cement in the SCC is replaced by dolomite at fractions of 10%, 20%, 30%, 40%, 50%, 60%, and
Dolomite powder; Self-compacting concrete; Magnesium Oxychloride; MSH; Strength properties	70%. Fly ash is also added to the mix at constant fraction of 18% of the cement. The strength of SCC is assessed by performing compression test, splitting tension test and bending test. The test results showed that the use of dolomite powder in SCC is advantageous up to 20% replacement fraction. It is also observed that the strength of DC40 mix (i.e the mix having Dolomite at 40% of cement) is almost equal to the strength of normal SCC. Even at 70% replacement level, the strength of SCC having dolomite achieved is 25 MPa. SEM images are analyzed to identify the spread of hydrated products.

© 2023 MIM Research Group. All rights reserved.

1. Introduction

Cement concrete is widely used in the construction industry as a building material. Cement is the most important component in concrete. It plays a major role on the compressive strength and binder properties of concrete. During the production of cement process, a large amount of CO_2 is released into the global environment due to the burning of argillaceous and calcareous materials at high temperature [1].

Self-compacting concrete (SCC) is one of the innovative concretes which is widely used in present construction sector [2]. The fresh SCC has a capability of flowing, passing and filling into the congested parts of structural elements under its self-weight without any segregation, bleeding and blocking. The SCC consists of high finer materials and lesser volume of coarse aggregate compared to normal concrete to get consistent viscous flow. Some of the industrial wastes are utilized as the secondary ingredients of concrete by many researchers [3]. Fine particles are needed in SCC at higher volume, which is fulfilled by addition industrial wastes like flyash, metakolin, GGBS, dolomite etc as mineral admixtures. Among the industrial wastes, flyash is widely used secondary cementitious material upto certain limit of replacement. Cement is replaced by dolomite powder and obtained optimum compressive strength at 30% is 63.1MPa in the mix also having flyash and slag material [4].

Lime stone is one of the natural minerals and it is used as a raw material in manufacturing of Portland cement up to 20% and dolomite powder is used upto30% as the cementitious

product at low water binder ratio [5, 6]. The previous researchers found that lime stone is affected by dilution, heterogenous nucleation, filling. Now a days it is observed that a particle of lime stone powder below 20 microns is not completely inert and it reacts with cement and participate in C_3S hydration [6]. Due to the use of limestone powder as partial replacement material for cement, carbon footprint can be reduced [5]. Dolomite is one of the minerals obtained from the dolomitic limestone deposits. Dolomite is formed under two processes one is direct precipitation of dolomite from the formation solution and second one is dolomitization process that means dissolution of calcite and reacting with Ca and Mg ions [7]. The presence of magnesium carbonate in the raw material, causes damage of concrete when it is added as raw material in the production of clinker as it forms MgO and later it converts into brucite (Mg(OH)₂) during cement hydration process, which creates unsoundness as it is expansive reaction in concrete. It is accepted that the dolomite can be added to the concrete, in the form of powder at the time of making concrete, as it does not produce above stated unsoundness problems in the concrete.

The powder form of dolomite can be obtained from a quarry as a tertiary product [8]. In addition to its low cost, dolomite also offers several enhancements to concrete, such as improved workability, increased compressive strength, and durability [7]. The combination of fly ash and dolomite can replace the cement in concrete at a higher dosage [9]. Incorporating the dolomitic lime stone powder at higher dosage more than 25%, reduces the compressive strength of concrete [10]. The dolomite concrete has a resistance of 1N NAOH solution up to 6 months under immersion. A good rate of compressive strength development can be observed in dolomite concrete having 2% nano silica [11].

The objective of this study is to assess the impact of replacing cement with dolomite powder on properties of SCC such as compressive strength, splitting tensile strength and bending strength.

2. Materials

Cement, fly ash, dolomite powder, fine aggregate, coarse aggregate, super plasticizer and water are used to prepare SCC. The cement used is, of choice for general concreting purposes, Ordinary Portland Cement (OPC 53 grade) that conforms to IS: 12269 standards. The Specific gravity of cement is 3.15 and fineness of cement is 4.48% which is less than 10% as per IS 4031 part-1. Dolomite is a mineral composed of calcium magnesium bicarbonate, formulated as CaMg(CO₃)₂. The Dolomite Powder used in this study is collected at a place called Piduguralla which is famous as lime city of Andhra Pradesh. Specific Gravity of dolomite powder is 2.86 which should be appeared as very white smooth nature.

Fly ash is a waste product produced by burning coal in thermal power projects. Fly ash is procured from the Vijayawada Thermal Power Station located nearby Vijayawada city of Andhra Pradesh. The specific gravity of fly ash is 2.30. The sand used in this study conforms to grading zone-II as per IS: 383-1970 and has a specific gravity of 2.60. The fineness modulus of the sand is 2.68. Polycarboxylate ether-based superplasticizer (PCE) confirming to IS 9102 is a new generation of high-performance concrete admixture and specific gravity of superplasticizer is 1.08 is used in this study.

3. Experimental Program

M40 grade SCC mix is used in this study having weight ratio of 1:0.219:1.899:2.083:0.01:0.43 (Cement, fly ash, Fine aggregate, coarse aggregate, super plasticizer and water respectively). All materials for making SCC were mixed properly to obtain a fresh SCC mix. The fresh SCC mix flow properties were assessed and are within the limits specified by EFNARC [12]. For easy de-moulding, oil was applied to the inner faces of mould. The SCC was poured into the moulds to prepare test specimens. The casted

specimens were de-moulded after 24 hours and cured in water for 7days and for 28 days. Then the specimens were tested till failure using the universal testing machine (Figure 1, 2 & 3).



Fig. 1. Failure of cube specimen under compressive load



Fig. 2. Split tensile test on SCC specimen



Fig. 3. Flexural test on SCC specimen

4. Test Results and Discussion

4.1 Fresh Properties of Concrete

After obtaining satisfactory SCC mix from various trial mixes, cement was replaced by dolomite powder at different percentages. Mixes are designated as DC0, DC10, DC20, DC30, DC40, DC50, DC60 and DC70 respectively. Mix without dolomite powder is designated as DC0 which is control mix.

Mix designation	Average Diameter	T500
	D in mm	in sec
DC0	731	3.37
DC10	705	3.51
DC20	706	3.40
DC30	713	3.20
DC40	723	2.79
DC50	729	2.48
DC60	690	2.12
DC70	689	2.05

Table 1 Values of slump flow test



Fig. 4. Slump flow of DC0 mix proportion

4.2 Hardened Properties of Concrete

After completion of curing of specimens, the following specimens are tested under compressive testing machine and universal testing machine. The compressive strength test results are presented in Figure 5. The values obtained as ratio between compressive strength of concrete having dolomite (f_{cd}) and compressive strength of normal concrete i.e without dolomite (f_{co}) are shown in Table 2. The variations in f_{cd}/f_{co} are shown in Figure 11(a,b). The splitting tension strength test results are presented in Figure 8. The values obtained as ratio between splitting tension strength of concrete having dolomite (f_{td}) and splitting tension strength of normal concrete i.e without dolomite (f_{to}) are shown in Table 2. The variations in f_{td}/f_{to} are shown in Table 2. The variations in f_{td}/f_{to} are shown in Figure 12(a,b). The flexural strength test results are presented in Figure 9. The values obtained as ratio between Flexural strength of concrete having dolomite (f_{rd}) and Flexural strength of normal concrete i.e without dolomite (f_{rd}) are shown in Table 2. The variations in f_{rd}/f_{to} are shown in Figure 12(a,b). The flexural strength of concrete having dolomite (f_{rd}) and Flexural strength of normal concrete i.e without dolomite (f_{ro}) are shown in Table 2. The variation in f_{rd}/f_{ro} are shown in Figure 13.

4.2.1 Cube Compressive Strength

The cube compressive strength of SCC having dolomite increases as percentage of dolomite increases in the mix upto 20% dolomite replacement. replaced of higher percentages of dolomite i.e more than 20% decreases the compressive strength of SCC having dolomite. By replacement of cement by dolomite to the normal SCC, the maximum percentage of increase in compressive strength is 45% which is observed at 20% cement replaced with dolomite. At 40% replacement level, the compressive strength of dolomite concrete is more or less equal to the compressive strength of normal concrete. It can be understood that 40% of cement can be replaced with dolomite powder without adversely affecting the compressive strength of the mix. The cost of dolomite powder in the mix as a partial replacement material to cement. Also, by saving the consumption of cement, release of CO_2 into the environment during the manufacturing of cement can be minimized. Even at 70% cement replacement level with dolomite, 25MPa compressive strength is achieved. At 70% replacement level, the compressive strength of dolomite concrete is dropped to 54% compared to the compressive strength of normal concrete.

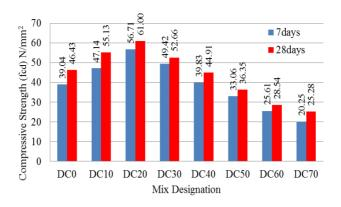


Fig. 5. Cube compressive strength of SCC at 7 days and 28 days

4.2.2 Cylinder Compressive Strength

The variation in cylinder compressive strength of SCC having dolomite powder follows the trend of cube compressive strength.

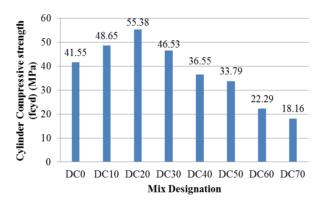


Fig. 6. Cylinder compressive strength of SCC at 28 days

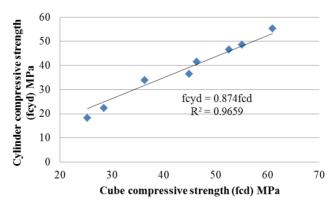


Fig. 7. Relation between f_{cyd} and f_{cd} at 28days

The cylinder compressive strength of SCC having dolomite increases as percentage of dolomite increases in the mix up to 20% dolomite replacement. replacement of higher

percentages of dolomite i.e more than 20%, decreases the cylinder compressive strength of SCC having dolomite.

Mix ID	Percentage of	f_{cd}/f_{co}		f_{td}/f_{to}		frd/fro
	Dolomite powder (D)	7 days	28 days	7 days	28 days	28 days
DC0	0	1.00	1.00	1.00	1.00	1.00
DC10	10	1.21	1.19	1.19	1.11	1.16
DC20	20	1.45	1.31	1.25	1.19	1.27
DC30	30	1.27	1.13	1.03	1.01	1.09
DC40	40	1.02	0.97	0.94	0.87	0.94
DC50	50	0.85	0.78	0.77	0.77	0.77
DC60	60	0.66	0.61	0.64	0.64	0.64
DC70	70	0.52	0.54	0.34	0.52	0.43

Table 2. The ratio of strength of SCC having dolomite and strength of SCC not having dolomite

By replacement of dolomite to the normal SCC, the maximum percentage of increase in cylinder compressive strength is 33.28% which is observed at 20% cement replaced with dolomite. A plot between cube compressive strength values and cylinder compressive strength values at 28 days curing age is drawn which is shown in figure. A linear regression line passing through the origin is observed. From which it can be seen that the cylinder compressive strength is 0.874 times the cube compressive strength. The regression line is precisely close to the experimental values.

4.2.3 Splitting Tension Strength

The splitting tension strength of concrete having dolomite increases as percentage of dolomite increases in the mix up to 20% dolomite replacement. At 30% level of replacement, the splitting tension strength of dolomite concrete is equal to splitting tension strength of normal concrete. At 70% replacement level, the splitting tension strength of dolomite concrete is dropped to 48.34% compared to the splitting tension strength of normal concrete.

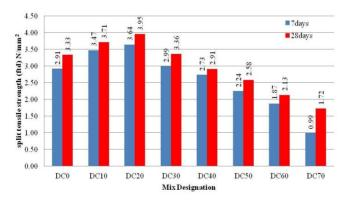


Fig. 8. Splitting tension strength of SCC at 7 and 28 days

4.2.4 Flexural Strength

As percentage of dolomite increases, the flexural strength also increases up to 20% replacement level. The flexural strength of dolomite concrete at 40% replacement level is equal to the flexural strength of normal concrete. At 70% replacement level, the flexural strength of dolomite concrete is dropped to 57% compared to the flexural strength of normal concrete.

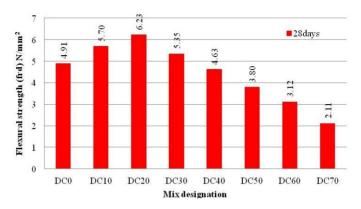


Fig. 9. Flexural strength of SCC at 28 days

Cube compressive strength values and flexural strength values at 28 days curing age are plotted as shown in figure 9. The trend line is passing through the origin. From which it can be perceived that the flexural strength is 0.102 times the cube compressive strength. The regression line fits well with in the experimental values.

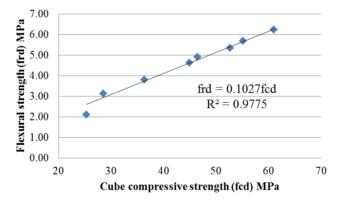
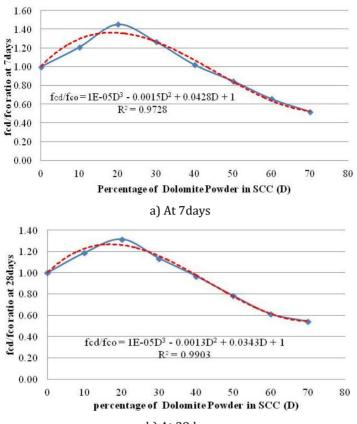


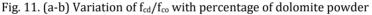
Fig. 10. Relation between $f_{rd} \mbox{ and } f_{cd} \mbox{ at } 28 \mbox{days}$

4.2.5 Prediction of Strength

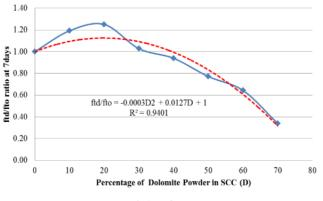
Curves are developed by taking ratio of strength of dolomite concrete to strength of normal concrete on Y-axis and percentage of dolomite in the mix on X-axis. Figure 11 shows the plot between f_{cd}/f_{co} and percentage of dolomite. A trend line is also drawn to develop the best fit equation between f_{cd}/f_{co} and percentage of dolomite in the mix. By knowing the percentage of dolomite in the mix, compressive strength of concrete can be predicted by the developed equation.



b) At 28days



Likewise, curves are developed to predict splitting tension strength and flexural strength. The developed equations, predicted values of the strength and percentage error in predicting strength are given table. Out of twenty-four predicted strength values, the percentage error of nineteen values is falling below/nearer to 10%, which shows that the predicted strength values are matching well with the experimental values.



a) At 7days

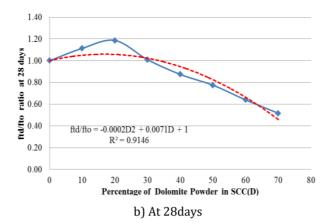


Fig. 12. (a-b) Variation of f_{td}/f_{to} with percentage of dolomite powder

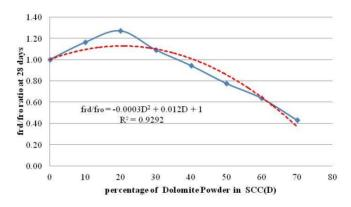



Fig. 13. Variation of f_{rd}/f_{ro} with percentage of dolomite powder

Table 3. Predicted strength of SCC using the developed equations and percentage error

Designati on	Compressive strength (N/mm ²) $f_{cd}/f_{co}=1E-05D^{3}-$ 0.0013D ² + 0.0343D + 1		$Splitting tension \\ strength (N/mm2) \\ f_{td}/f_{to}=-0.0002D^{2} + \\ 0.0071D + 1 \\ R^{2} = 0.9146$		Flexural strength (N/mm ²) f_{rd}/f_{ro} =-0.0003D ² + 0.012D + 1 R ² = 0.9292	
	$R^2 = 0.9903$					
	Predicted	% Error	Predicted	% Error	Predicted	% Error
DC0	46.43	0.00	3.33	0.00	4.91	0.00
DC10	56.78	3.00	3.50	-5.66	5.30	-7.06
DC20	57.85	-5.16	3.54	-10.47	5.49	-11.89
DC30	52.42	-0.46	3.44	2.38	5.48	2.51
DC40	43.27	-3.65	3.21	10.31	5.28	14.18
DC50	33.20	-8.66	2.85	10.35	4.89	28.46
DC60	24.98	-12.47	2.35	10.37	4.29	37.54
DC70	21.40	-15.31	1.72	0.09	3.50	16.31

5. SEM Analysis

Using scanning electron microscope (SEM) images, hardened concrete quality can be analyzed by studying the microstructure of concrete [12]. The hydration phase and the mineral additives used can be identified in the SEM image [13]. The topography and pattern of a material can be identified in the SEM micrographs. In this experiment, photos were taken after mounting the crushed concrete fragments on the SEM stub [14]. The curing age of all SCC mixes is of 28 days. SEM pictures of DC0, DC10, DC20, DC30, DC40, DC50, DC60, and DC70 mixes are presented in Figure 14 (DC0-DC70). The presented images demonstrate the distinct spreading of CSH (Calcium Silicate Hydrate gel), MSH (Magnesium Silicate Hydrate gel), Ca(OH)₂, unreacted dolomite, voids etc.[15-21].



Vaishnava Kumar and Prabaghar / Research on Engineering Structures & Materials 10(2) (2024) 445-459




Fig. 14. (DC0-DC70) SEM Images of SCC mixes

CSH reflection is brighter than that of MSH. Like CSH, MSH also processes cementitious property. Mg ions are smaller than Ca ions in size. The flaky crystals are of 3-phase Magnesium oxy-chloride. Small needles are of 5-phase Magnesium oxy-chloride [22-24]. Both 3-phase and 5-phase oxy-chlorides are stable at normal temperature and at 8 to10 pH. When cement is replaced with dolomite powder, the pH of all mixes ranges from 9.8 to 10.9. Ca (OH)₂ appears as bright crystal in SEM images. The beneficial effect of Dolomite particles can be understood by observing the spread of dense, non-porous hydrated products like CSH, MSH and Magnesium oxy chlorides [25-28].

The image of DC0 shows porous structure of hydrated products. Ca $(OH)_2$ can be observed along with porous CSH gel. The images of DC10, DC20 and DC30 reflect the dense hydrated products. The hydrated products, CSH and MSH together can be observed as a dense non crystalline matrix. In the image of DC40, more flaky nature of hydrated product of dolomite can be observed [29-34]. The unreacted dolomite powder crystals can be seen in the images of DC50, DC60 and DC70.

6 Conclusions

The following conclusions are drawn from the study.

- For all the mixes, the fresh self-compacting concrete properties i.e slump flow, T500 results were achieved satisfactorily as per EFNARC guidelines.
- At higher dosages of dolomite powder i.e more than 40%, It is observed that time taken to spread 500mm is lesser than that of lower dosage mixes but within the limits as per guidelines.
- The flow diameter of all SCC mixes having dolomite powder is less than that of control SCC mix i.e DCO.
- The compressive strength of SCC can be increased due to the use of dolomite by replacing partially the cement in the mix i.e up to 30%. The maximum percentage of increase in the compressive strength is 31% at the replacement level of 20% at the age of 28 days.
- The maximum increase in compressive strength is 45% at the replacement level of 20% at the age of 7 days.
- The maximum increase in splitting tension strength is 19% at the replacement level of 20% at the age of 28 days.
- The maximum increase in splitting tension strength is 25% at the replacement level of 20% at the age of 7 days.
- The maximum increase in flexural strength is 27% at the replacement level of 20% at the age of 28 days.

- At 40% replacement of cement with dolomite, the compressive strength, splitting tension strength and flexural strength values of SCC having dolomite are almost equal to the corresponding strength values of normal SCC i.e DCO.
- Equations are developed to predict compressive strength, splitting tension strength and flexural strength of SCC having dolomite by knowing the corresponding strength of normal SCC (DC0) i.e. SCC which is not having dolomite.
- At lower dosages of Dolomite powder (i.e. up to 30%), the hydration products are seen as well spread dense amorphous matter in the SEM micrographs. At higher dosages, unreacted dolomite particles are observed in the SEM micrographs.

Nomenclature

SCC – Self Compacting Concrete

DC0 – Self Compacting Concrete without Dolomite Powder (Control Mix)

DC10 – Self Compacting Concrete with Dolomite Powder as 10% replacement.

DC20 – Self Compacting Concrete with Dolomite Powder as 20% replacement.

DC30 - Self Compacting Concrete with Dolomite Powder as 30% replacement.

DC40 - Self Compacting Concrete with Dolomite Powder as 40% replacement.

DC50 – Self Compacting Concrete with Dolomite Powder as 50% replacement.

DC60 – Self Compacting Concrete with Dolomite Powder as 60% replacement.

DC70 – Self Compacting Concrete with Dolomite Powder as 70% replacement. $Ca(OH)_2$ – Calcium Hydroxide

 f_{cd} – compressive stress of concrete cube with dolomite powder

- f_{co} compressive stress of concrete cube without dolomite powder
- f_{rd} Flexural stress of concrete cube with dolomite powder

f_{ro} – Flexural stress of concrete cube without dolomite powder

 f_{td} – Indirect tension stress of concrete cube with dolomite powder

 f_{to} – Indirect tension of concrete cube without dolomite powder

 f_{cyd} – cylindrical compressive stress of concrete cube with dolomite powder

CSH – Calcium Silicate Hydrate gel

MSH – Magnesium Silicate Hydrate gel

EFNARC – The European Federation of Specialist Construction Chemicals and Concrete Systems.

CaMg(CO₃)₂ – Calcium Magnesium Bicarbonate

References

[1] Khan MI, Challa B, Varma SH, Abdy Sayyed MA. Sorptivity and Durability Assessment of Dolomite Impregnated Ternary Concrete. IJRTE. 2019 Jul 30;8(2):5676-81. https://doi.org/10.35940/ijrte.B2896.078219

[2] Nguyen H. Enhancement of engineering properties of slag-cement based self-compacting mortar with dolomite powder. Journal of Building Engineering. 2019 Jul;24:100738. <u>https://doi.org/10.1016/j.jobe.2019.100738</u>

[3] Nguyen H, Chang T, Shih J, Suryadi Djayaprabha H. Enhancement of low-cement self-compacting concrete with dolomite powder. Construction and Building Materials. 2018 Feb;161:539-546. <u>https://doi.org/10.1016/j.conbuildmat.2017.11.148</u>

[4] Jiangtao Xu, Duyou Lu, Hooton RD. Effect of dolomite powder on the hydration and properties of calciumsulfoaluminate cements made with different gypsum contents. Construction and Building Materials. 2019 Jul 23; 225:302-310. https://doi.org/10.1016/j.conbuildmat.2019.07.050 [5] Huamei Y, Zhen H, Yixin S. Early Carbonation Behavior of High-volume Dolomite Powder-cement Based Materials. Journal of Wuhan University of Technology-Mater. Sci. Ed. 2015 Jun;30(3):541-549. <u>https://doi.org/10.1007/s11595-015-1186-6</u>

[6] Marija J R, Ivan G, Dubravka B. Modfications of Dolomite-Based Self-Compacting Concrete Properties Using Mineral Additives. Technical Journal. 2015; 22(1):233-240. https://doi.org/10.17559/TV-20140327212200

[7] Krishnan S, Bishnoi S. Understanding the hydration of dolomite in cementitious systems with reactive aluminosilicates such as calcined clay. Cement and Concrete Research. 2018 Mar 20;108: 116-128. <u>https://doi.org/10.1016/j.cemconres.2018.03.010</u>

[8] Bakhtina T, Lyubomirskiy N, Bakhtin A. Dolomite binding materials with low CO2 emission. Materials Today:Proceedings, International Conference on Modern Trends in Manufacturing Technologies and Equipment, 1998-2004, 2019. https://doi.org/10.1016/j.matpr.2019.07.060

[9] Balakrishnan SD, Paulose KC. Workability and strength characteristics of self-compacting concrete containing fly ash and dolomite powder. AJER. 2013; 2: 43-47.

[10] Olesia M, Grigory Y, Irina M, Sergey S. Effect of Dolomite Limestone Powder on The Compressive Strength of Concrete. Procedia Engineering, 11th International Conference on MBMST, 775 - 780, 2013. <u>https://doi.org/10.1016/j.proeng.2013.04.098</u>

[11] Salah AEG-AEE, Essam AE-AK, Sayieda R R Z, Reham A-E M. Effect of nano-SiO2 (NS) on dolomite concrete towards alkali silica reaction. HBRC Journal. 2018; 14:165-170. https://doi.org/10.1016/j.hbrcj.2016.08.004

[12] Khan M, Cao M, Ali M. Effect of basalt fibers on mechanical properties of calcium carbonate whisker-steel fiber reinforced concrete. Construction and Building Materials. 2018;192: 742-753. <u>https://doi.org/10.1016/j.conbuildmat.2018.10.159</u>

[13] Singh G, Siddique R. Strength properties and micro-structural analysis of selfcompacting concrete made with iron slag as partial replacement of fine aggregates. Construction and Building Materials. 2016; 127:144-152. https://doi.org/10.1016/j.conbuildmat.2016.09.154

[14] Choudhary R, Gupta R, Nagar R. Impact on fresh, mechanical, and microstructural properties of high strength self-compacting concrete by marble cutting slurry waste, flyash, and silica fume. Construction and Building Materials. 2020;239: 117888. https://doi.org/10.1016/j.conbuildmat.2019.117888

[15] Wang F, Kong X, Jiang Li, Wang D. The acceleration mechanism of nano-C-S-H particles on OPC hydration. Construction and Building Materials. 2020;249: 118734. https://doi.org/10.1016/j.conbuildmat.2020.118734

[16] Mostafa J, Mojtaba F, Mohammad F. Effects of fly ash and TiO2 nanoparticles on rheological, mechanical, microstructural and thermal properties of high strength self-compacting concrete. Mechanics of Materials. 2013; 61:11-27. https://doi.org/10.1016/j.mechmat.2013.01.010

[17] Esfandiari J, Loghmani P. Effect of perlite powder and silica fume on the compressive strength and microstructural characterization of self-compacting concrete with lime-cement binder. Measurement. 2019; 147:106846. https://doi.org/10.1016/j.measurement.2019.07.074

[18] Muhammed Y D, Atahan H N. Strength, elastic and microstructural properties of SCC with colloidal nano silica addition. Construction and Building Materials. 2018; 158:295-307. <u>https://doi.org/10.1016/j.conbuildmat.2017.10.041</u>

[19] Wu T, Yang X, Wei H, Liu X. Mechanical properties and microstructure of lightweight aggregate concrete with and without fibers. Construction and Building Materials. 2019; 199:526-539. <u>https://doi.org/10.1016/j.conbuildmat.2018.12.037</u>

[20] Vardhan K, Siddique R, Goyal S. Strength, permeation and micro-structural characteristics of concrete incorporating waste marble. Construction and Building Materials. 2019; 203:45-55. <u>https://doi.org/10.1016/j.conbuildmat.2019.01.079</u>

[21] Ríos JD, Mínguez J, De La Concha AM, Vicente MA, Cifuentes H. Microstructural analyses of the addition of PP fibres on the fracture properties of high-strength self-compacting concrete by X-ray computed tomography. Construction and Building Materials. 2020; 261:120499. <u>https://doi.org/10.1016/j.conbuildmat.2020.120499</u>

[22] Bernard E, Lothenbach B, Goff FL, Pochard I, Dauzères A. Effect of magnesium on calcium silicate hydrate (C-S-H). 2017;97:61-72. https://doi.org/10.1016/j.cemconres.2017.03.012

[23] Gomes CM, Adla DS. Oliveira De. Chemical phases and microstructural analysis of pastes based on magnesia cement. Construction and Building Materials. 2018;188: 615-620. <u>https://doi.org/10.1016/j.conbuildmat.2018.083</u>

[24] Karthikeyan N, Sathishkumar A, Dennis J R W. Effects on setting, strength and water resistance of sorel cement on mixing fly ash as an additive. International journal of mechanical engineering and robotics research. 2014; 3(2):251-256.

[25] Vandeperre LJ, Liska M, Al-Tabbaa M. Microstructures of reactive magnesia cement blends. Cement & Concrete Composites. 2008;30: 706-714. https://doi.org/10.1016/j.cemconcomp.2008.05.002

[26] Jagadisha A, Balakrishna Rao K, Nayak G, Kamath M. Influence of nano-silica on the microstructural and mechanical properties of high-performance concrete of containing EAF aggregate and processed quarry dust. Construction and Building Materials. 2021; 304:124392. <u>https://doi.org/10.1016/j.conbuildmat.2021.124392</u>

[27] Ruan Y, Jamil T, Chuanlin H, Gautam BP, Jing Y. Microstructure and mechanical properties of sustainable cementitious materials with ultra-high substitution level of calcined clay and limestone powder. Construction and Building Materials. 2022; 312:125416. <u>https://doi.org/10.1016/j.conbuildmat.2021.125416</u>

[28] Nuruzzaman M, Kuri JC, Sarker PK. Strength, permeability and microstructure of selfcompacting concrete with the dual use of ferronickel slag as fine aggregate and supplementary binder. Construction and Building Materials. 2021; 318: 125927. https://doi.org/10.1016/j.conbuildmat.2021.125927

[29] Khitab A, Kırgız M S, Nehdi M L, Mirza J, Galdino A G D S, Pour AK. Mechanical, thermal, durability and microstructural behavior of hybrid waste-modified green reactive powder concrete. Construction and Building Materials. 2022;344 :128184. https://doi.org/10.1016/j.conbuildmat.2022.128184

[30] Moghaddam F, Sirivivatnanon V, Vessalas K. The effect of fly ash fineness on heat of hydration, microstructure, flow and compressive strength of blended cement pastes. Case studies in Construction Materials. 2019;10: e00218. https://doi.org/10.1016/j.cscm.2019.e00218

[31] Yu H, Meng T, Zhao Y, Liao J, Ying K. Effects of basalt fiber powder on mechanical properties and microstructure of concrete. Case Studies in Construction Materials. 2022;17: e01286. <u>https://doi.org/10.1016/j.cscm.2022.e01286</u>

[32] Guo L, Wang W, Zhong L, Guo L, Zhang F, Guo Y. Texture analysis of the microstructure of internal curing concrete based on image recognition technology. Case Studies in Construction Materials. 2022;17: 00492. <u>https://doi.org/10.1016/j.cscm.2022.e01360</u>

[33] Liu Y, Yan Z, Duan W, Huang G, Yao Y. Modification of microstructure and physical properties of cement-based mortar made with limestone and alum sludge. Journal of Building Engineering. 2022;58:105200. <u>https://doi.org/10.1016/j.jobe.2022.105000</u>

[34] Li Z, Bian Y, Zhao Ji, Wang Y, Yuan Z. Recycled concrete fine powder (RFP) as cement partial replacement: Influences on the physical properties, hydration characteristics, and microstructure of blended cement. Journal of Building Engineering. 2022;62: 105326. https://doi.org/10.1016/j.jobe.2022.105326